

OFFICE OF THE SPECIAL ENVOY FOR HAITI CANADA POST-EARTHQUAKE ASSISTANCE TO HAITI AS OF DECEMBER 2012 (IN USD MILLIONS)

Total resources:	926.6	(for 2010 to 2012)
------------------	-------	--------------------

1. Humanitarian funding

	Earthquake	Cholera	Total:
Pledge	151.4	8.6	159.9
Committed	0.0	0.0	0.0
Disbursed	151.4	8.6	159.9

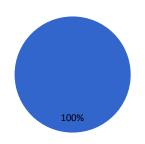
2. Recovery funding

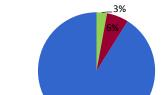
	NY pledge	Other funding	Total:	
Pledge (excl. debt relief)	353.2	413.5	766.7	
Committed	0.0	264.1	264.1	
Disbursed	374.8	149.4	524.2	
Debt relief	33.9	0.0	33.9	


b) Recovery

3. Modalities of disbursed funding

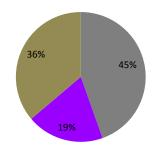


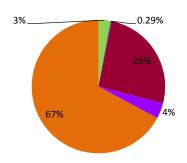


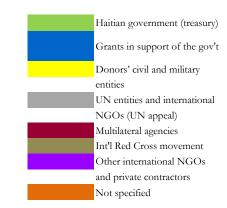




4. Recipients of disbursed funding







5. Recovery grants and technical cooperation

Grants and technical cooperation disbursements total: 477.5

(Does not include contributions to budget support, the Haiti Reconstruction Fund or loans.)

Primary Sector	Location	Partner	End year	Planned	Committed	Disbursed 2010	Disbursed 2011	Disbursed 2012	Disbursed total
Agriculture (farming and fishing)	National	Multiple partners	Not specified	5.0	0.2	0.0	4.8	0.0	4.8
Agriculture (farming and fishing)	Multiple	Multiple partners	Multi-year	31.4	18.8	8.3	2.8	1.5	12.6
Agriculture (farming and fishing)	National	World Bank and IDB	2010	20.0	0.0	20.0	0.0	0.0	20.0
Agriculture (farming and fishing)	National	WFP	2011-2013	35.3	0.0	15.1	5.0	15.1	35.3
Agriculture (farming and fishing)	National	Desjardins, Financière agricole du Québec, IICA and MARDNR)	Not specified	4.5	3.0	0.0	1.5	0.0	1.5
Democratic institutions	Multiple	Multiple partners	Multi-year	14.2	11.4	1.0	1.4	0.4	2.9
Economic: other	Multiple	Multiple partners	Multi-year	13.0	2.2	4.3	5.5	0.9	10.8
Education	Multiple	Multiple partners	Multi-year	38.6	24.8	4.3	6.9	2.6	13.8
Education	National	IDB	2011-2012	20.2	0.0	0.0	20.2	0.0	20.2
Education	National	UNESCO	2011-2012	5.0	2.5	0.0	1.0	1.5	2.5
Finance and investment	Multiple	Multiple partners	Multi-year	6.3	2.9	1.0	1.8	0.7	3.4
Energy infrastructure	Multiple	Multiple partners	Multi-year	14.2	0.8	4.3	6.3	2.8	13.4
Health	Multiple	Multiple partners	Multi-year	83.4	59.0	6.7	11.1	6.6	24.4
Housing	Champ de Mars	UNDP	2011-2013	20.2	2.0	0.0	0.0	18.1	18.1
Industry	Multiple	Multiple partners	Multi-year	4.23	0.70	1.08	2.14	0.31	3.53
Justice and security	Multiple	Multiple partners	Multi-year	83.1	48.4	28.4	4.8	1.5	34.8
Justice and security	National	Multiple partners	2011-2012; 2011- 2012	41.6	0.0	16.1	16.1	9.4	41.6

Primary Sector	Location	Partner	End year	Planned	Committed	Disbursed 2010	Disbursed 2011	Disbursed 2012	Disbursed total
National planning and local dev	Multiple	FCM	Not specified	7.3	2.8	0.0	3.6	0.9	4.5
Stronger central administration	National	IHRC	2010	1.5	0.0	0.5	1.0	0.0	1.5
Stronger central administration	Multiple	Multiple partners	Multi-year	59.0	36.5	12.2	7.9	2.3	22.4
Transport (ports, roads, rail, air)	Sud (Les Cayes)	IDB	21/02/2008 - 30/04/2011	8.0	0.0	0.0	8.0	0.0	8.0
Transport (ports, roads, rail, air)	Multiple	Not specified	Not specified	46.9	15.8	27.8	3.3	0.0	31.1
Women and children	Multiple	Multiple partners	Multi-year	0.0	0.0	0.0	0.0	0.0	0.0
Women and children	Multiple	Multiple partners	Multi-year	40.3	6.8	0.0	24.7	8.8	33.5
Multiple	Multiple	Multiple partners	Multi-year	31.4	11.4	0.0	10.6	9.4	20.0
Unallocated or multiple sectors	Unallocated or multiple sectors	Canada	01/01/2001 - 31/12/2012	13.9	0.0	4.7	9.1	0.1	13.9
Not specified or Multiple Sectors (humanitarian)	N/A	Not specified	Not specified	34.3	0.0	9.1	17.1	8.0	34.3
Unallocated or multiple sectors	Multiple	Multiple partners	Multi-year	31.0	14.0	2.6	14.0	0.5	17.1
To be determined	Multiple	Multiple partners	Multi-year	27.8	0.0	0.0	0.0	27.8	27.8
TOTAL			741.6	264.1	167.5	190.7	119.3	477.5	

Notes:

Canada's financial information in this table is preliminary. For additional information on CIDA's projects in Haïti please consult CIDA's project browser (http://les.acdi-cida.gc.ca/project-browser) and the Statistical Report on Official Development Assistance (http://www.acdi-cida.gc.ca/acdi-cida/acdi-cida.nsf/eng/JUD-4128122-G4W).

Acronyms:

AQANU Quebec Association for the Advancement of the United Nations
CCISD Centre for International Cooperation in Health and Development

CECI Centre for International Studies and Cooperation

FAO Food and Agricultural Organization FCM Federation of Canadian Muncipalities IDB Inter-American Development Bank

IICA American Institute for Collaboration in Agriculture

IHRC Interim Haiti Recovery Commission

MARNDR Ministry of Agriculture, Natural Resources and Rural Development

OAS Organization of American States
PAHO Pan American Health Organization

SOCDEVI Canadian Cooperation Society for International Development

UNDP United Nations Development Programme

UNFPA United Nations Population Fund

UPA-DI UPA Development International (UPA is the name of a Canadian private company).

WFP World Food Programme